

# QUON 8-Litre CW 25 360

6x4



## **SPECIFICATIONS**

**Power:** 263 kW (357 PS) @ 2200 rpm

**Torque:** 1428 Nm (1055 lb.ft) @ 1200 rpm

**Transmission:** ESCOT-VI automated manual transmission (AMT)

**Suspension:** Air bag suspension

Wheelbase: Refer to weights and dimensions table

**GVM:** 25,000 kg **GCM:** 38,000 kg

Note: CW 25 360 shown may not be representative of actual vehicle.

# **QUON UNIQUE FEATURES**



# SMART FUEL EFFICIENCY AND RESPECT FOR THE ENVIRONMENT

GH8 engine: fuel efficient, powerful and clean.



#### **SMART UPTIME**

Quon has been designed to further optimise uptime, with superior reliability and increased maintenance intervals.



#### **SMART SAFETY**

Active safety with mechanical and electronic features throughout.



#### SMART PRODUCTIVITY

Light weight chassis helping to maximise payload.



#### **SMART DRIVABILITY**

The cabin has been designed with the user's comfort in mind, with outstanding ergonomics and visibility allowing the driver to concentrate on driving.

# **UD Trucks New Zealand**

## **GENERAL SPECIFICATIONS**

#### **SAFETY**

Passive Safety: Highly rigid cabin

Side door beams

Front underrun protection system (FUPS) SRS driver steering wheel airbag Driver side seat belt with pre-tensioner Steering wheel & column with impact

absorption function

Active Safety: Traffic Eye Brake System

Traffic Eye Cruise Control with auto stop and

driver initiate go

LDWS (Lane Departure Warning System)
Electronic Stability Control (UDSC)
Automatic Hill Start Assist (HSA)
Lane change support LHS & RHS

Blind side information system LHS & RHS

Basic Safety: LED Headlamps

Disc brakes

Anti Locking Brake System Emergency Braking System UD Extra Engine Braking (UD EEB) Safe Brake Blending Immobiliser Two-step entry and exit

#### **ENGINE**

Model: GH8F

**Description:** 6 cylinder, 4 stroke diesel engine

**Displacement:** 7,698 cc

**Bore x stroke:** 110 mm x 135 mm

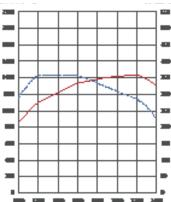
Compression ratio: 17.5:1

Max. Power (ECE Net): 263 kW (357PS) @ 2,200 rpm

Max. Torque (ECE Net): 1,428 Nm (1,050 lb.ft) @ 1,200 rpm

Max. governed

**engine speed:** 2,400 rpm



#### **FUEL AND INTAKE SYSTEM**

**Fuel capacity:** 400 litres

**Injection type:** High pressure common rail direct fuel

injection system

**Filtration:** Chassis mounted primary filter and

engine mounted secondary filter

#### **EMISSION CONTROL**

**Emission standard:** pPNLT (Japan 2016)

**Adblue capacity:** 50 litres

**Exhaust system:** RHS chassis mounted box muffler

#### **ELECTRICAL**

Power: 24 volt, negative ground system Battery capacity: 2 x 12 volt 135 Ah batteries

**Alternator:** 110 amp

#### **TRANSMISSION - ESCOT**

Make: UD Trucks

**Model:** ESCOT-VI (AT2612F)

**Description:** Automated manual transmission (AMT)

Shift type: 12 forward & 2 reverse gears
Gear ratios: Electronic shifter with fully automatic

or manual control

1st 14.94 7th 3.44 2nd 11.73 8th 2.70 3rd 9.04 9th 2.08 4th 7.09 10th 1.63 5th 5.54 11th 1.27

6<sup>th</sup> 4.35 **12<sup>th</sup>** 1.00 **Rev 1** 17.48 **Rev 2** 13.73

**PTO capacity:** 1000 Nm @ 70% or

90% (PTR-D)

#### FRONT AXLE AND SUSPENSION SYSTEM

**Ground capacity:** 8,200 kg

**Axle type:** Reverse Elliot I-Beam

**Suspension:** Parabolic leaf spring with shock absorbers

**Spring dimensions:** 90mm x 1460mm

**Spring constant:** 347.7 N/mm

#### **REAR AXLE AND SUSPENSION SYSTEM**

**Ground capacity:** 21,000 kg

**Axle type / model:** Single reduction, hypoid gear, with cross

locks.

Final reduction ratio: 3.4

AIR SUSPENSION

**Description:** 8 air bag

**Shock absorbers:** 4 telescopic double acting

**Control system:** Electronic Controlled Air Suspension with

remote control mounted in cab (ECAS4)

#### **BRAKES**

**Type:** Electronic braking system (EBS)

with disc brakes on all axles

Front/Rear: 430 mm rotors / 430 mm rotors

Park brakes: Hand-operated pneumatic spring park

brake on drive axles

Auxiliary brake: Exhaust plus engine compression type

(EEB)

**Trailer connections:** Air and electrical connections to rear of

chassis

#### **STEERING**

**Type:** Recirculating ball and screw with

hydraulic assist

**Steering gear ratio:** 24.1 - 26.8 : 1

**Column:** Adjustable, tilt and telescopic control

**Steering wheel:** 460 mm diameter with ignition key

steering lock

**TYRES** 

 Front tyres:
 275/70 22.5

 Rear tyres:
 275/70 22.5

 Tyre brand:
 Bridgestone

**FRAME** 

Width: 850 mm

**Side rail dimensions:** 300 mm x 90 mm x 7 mm **Material:** Rolled high tensile carbon steel

**Tensile strength:** 600MPa / 600N/mm<sup>2</sup>

DRIVER INFORMATION & CUSTOMISABLE COLOUR DISPLAY SCREEN

In Dash Warning

Systems:

Visual warning lamps with audible warning tones plus written warnings displayed in full colour on the

information screen

In Dash Driver Assistance:

Customisable live information includes:

On board fuel coaching with economy tips, fuel & AdBlue usage, instant fuel consumption, digital speedo, trip computer including time, distance & distance to empty.

Hour meter, coolant temp, engine oil temp, transmission oil temp, UDPC level

and volt meter.

**INTERNAL CABIN** 

**Lighting:** Dual ON/OFF/DOOR interior lights

Interior neon cabin lamp

Seating capacity: Three

**Driver's seat:** ISRI 6860/875 air suspended seat

with integrated seat belt & adjustable arm rest. Adjustable height control & rebound damper. With split seat back adjustments for recline & head rest position. Seat base tilt, seat cushion slide, seat air dump switch. Adjustable air bladders (4) for side bolsters, upper

& lower lumbar

Passenger seat/s: Assistant seat with adjustable head rest

Foldable centre seat, if fitted

**Sleeping capability:** ADR 42/04 compliant sleeper bunk with

mattress

Side windows: Power operated door glass with auto up & down to driver's window. Isolation

switch for passenger side window.

**Security:** Remote central locking with immobiliser

Air conditioning: Fully automatic climate controlled

airconditioning with recirculation filter.

**Multimedia unit:** 6.5" capacitive multi-touch screen

TFT 800x480 RGB min

USB: 1 x front, 3 x rear automotive 2GB RAM and 16GB total flash memory Bluetooth 4.1 - A2DP with hands free, phone contacts transfer, call history & SMS WIFI embedded 802.11 b/g/n Built in Gyro, Built in chipset GPS with external antenna Internal microphone with optional external Camera inputs: 4 inputs, reverse, body, left & right side. Hardwire reverse camera input

**Storage:** Multiple in-cab compartments

Power outlet: 24 volt 240W & 12 volt 120W in dash

with CAN interface

**DIN accessory fitment:** Two DIN sized compartments

Floor covering: Vinyl

**EXTERNAL CABIN** 

**Cab Description:** Forward control, pressed steel

construction

**Mounting type:** Full floating, 4 bag air suspended cab

with 4 dual acting shock absorbers and dual automatic height control valves

Cab paint: Standard – "Polar White"

Inspection points: Bumper type:

Back of the cab and front panel 3 piece with steel corner panels

**Mirrors:** Heated & electrically operated main

mirrors with flat glass, wide vision & passenger-side downward facing spot

mirrors

Lamps: LED head lamps (low beam)

Bumper mounted fog lamps Roof mounted clearance lights

Wipers: Triple arm, 2 speed wipers with variable

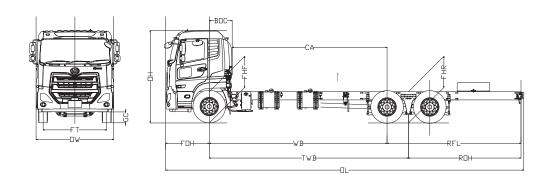
intermittent operation & integrated

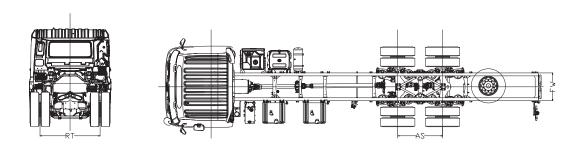
washers

**Reversing system:** Reverse beeper

# **MAJOR DIMENSIONS**

		Mass (kg)						Vehicle Dimensions (mm)														SIC	ode		
Variant	Wheelbase code	GVM*	GCM	Front Tare <sup>1,3</sup>	Rear Tare <sup>1,3</sup>	Total Tare <sup>1,3</sup>	WB	TWB	OL	WO	НО	FT <sup>4</sup>	RT <sup>4</sup>	FW	AS	ЮН	ROH	RFL	BOC	CA	GC <sup>2</sup>	FHF <sup>2</sup>	FHR <sup>2</sup>	Turning radius (kerb to kerb)	UD order cod
- Air	V	25000	38000	4150	3620	7760	5700	6385	11516	2490	2936	2044	1833	850	1370	1392	3610	4295	715	4985	195	994	984	9800	CW25360AS
- dn	L	25000	38000	3950	3450	7410	3700	4385	8234	2490	2936	2044	1833	850	1370	1392	2460	3145	715	2985	195	994	984	6900	CW25360S/AS





Rated GVM and axle capacities are subject to legal requirements.

Mass is an estimation only based on standard model, 50 litres Diesel fuel, full AdBlue, excludes driver and tools. Based on vehicle with standard wheels and tyres.

# WARRANTY

Standard warranty<sup>+</sup> Driveline warranty<sup>++</sup> 24 months / 250,000 kms 36 months / 300,000 kms <sup>+</sup>For details refer to your UD Trucks New Vehicle Warranty brochure